

DENVER HEALTH 2022 Paramedic Division Annual Report



Systems Volumes

	2019	2020	2021	2022
Incidents	128,988	116,778	131,668	132,964
Responses	128,177	115,440	128,990	127,722
Transports	79,291	71,550	81,293	80,969



Response Time Compliance

	2019	2020	2021	2022
Goal	9:00	9:00	9:00	9:00
90th Percentile	9:19	8:57	10:04	10:57
% Compliant	88.6%	90.3%	84.8%	81.1%



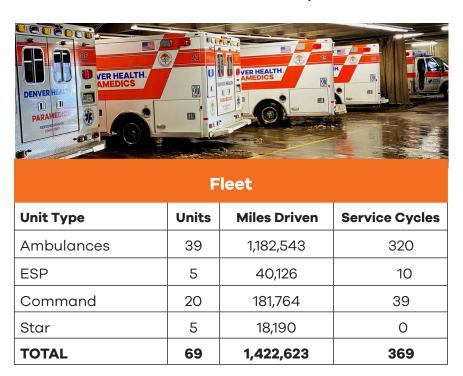
Responses by Priority

	2021	2021	2022	2022
Priority	Number	Percentage	Number	Percentage
Emergency	83,161	70.06%	80,527	72.42%
Non-Emergency	34,556	29.11%	30,292	27.24%
Other	977	0.82%	348	0.31%



Other System Highlights				
Intervention	2021 count	2022 count		
Field deliveries	19	11		
Naloxone administrations	1,355	1,314		
STEMI's recognized (cardiac alerts documented)	37	33		
CPAP	377	478		
Hearts Defibrillated	529	539		
Tourniquets placed	57	69		
Pleural decompressions	55	49		
Code 10 trauma returns	1,047	1,024		
Advanced airways placed	851	821		
Surgical airways placed	3	4		
Cardiac arrest patients saved	74	*		
IOs placed	494	443		

^{*}Cardiac arrest survival data not available till May 2023



Transports by Age				
	Transports	Percent		
Under 10	2,559	2.4%		
10-19	4,978	4.7%		
20-29	16,624	15.7%		
30-39	18,582	17.5%		
40-49	14,524	13.7%		
50-59	17,589	16.6%		
60-69	15,164	14.3%		
70-79	8,589	8.1%		
80-89	5,232	4.9%		
90+	2,209	2.1%		

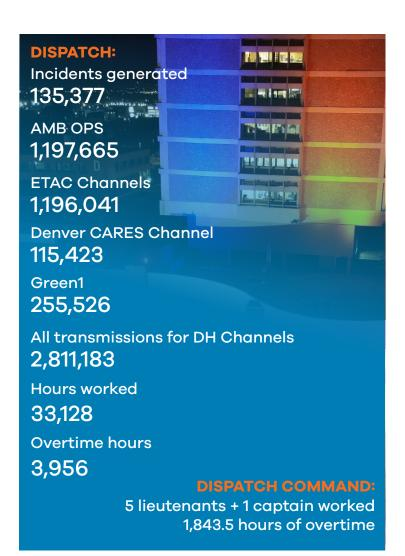
Mechanisms of Injury				
	Patients	Percent		
Falls	10,601	40.7%		
Assault	4,486	17.2%		
Motorized Vehicle Accident	5,866	22.5%		
Sharp Objects	543	2.1%		
Intentional Self Harm	662	2.5%		
Struck by Object	460	1.8%		
Pedestrian - Vehicle Accident	610	2.3%		
Firearms*	286	1.1%		
All Others	2,516	9.7%		
TOTAL	26,030	100.0%		

C10 Trauma Scene Times					
	Transports 2021	Median Scene Time 2020	Transports 2022	Median Scene Time 2022	Goal
Blunt Trauma	420	0:07:12	325	0:08:06	9:00
Penetrating Trauma	257	0:04:37	250	0:04:37	6:00

Median elapsed transport ambulance scene time from time of arrival to departure for trauma patient meeting emergency transport criteria. Exclusions to this are extrication delays, patient access/staging, and multiple patient incidents.

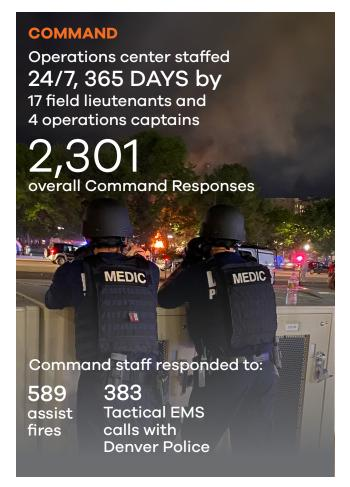
Education: Student completions taug	ht by our EMS Education Staff at Rita Bass
Course Type	Successfully Complete Students
ACLS Provider (initial certification)	64
ACLS Renewal	86
Basic ECG	69
BLS Provider (CPR/AED)	492
BLS Instructor	11
Coursera	99
Heartcode ACLS	11
Heartcode BLS	8
Heartcode PALS	2
Heartsaver (Community) First Aid/ CPR/AED Students	61
Heartsaver Instructor	7
IV Therapy	177
PALS Instructor	10
PALS Provider (initial certification)	60
PALS Renewal	40
EMT	233
Paramedic	76







Staffing		
Paramedics	173	
EMTs	44	
VSTs	15	
Fleet	6	
EMS Educators	11	
Dispatchers	12	
Command Staff	37	
Administrative	5	
Emergency Management	2	
DFD Educators	4	
Intermittent Medics/EMTs	41	
Intermittent Dispatchers	7	







14 new members completed IPMBA (International Police Mountain Bike

Association) classes

2 completed IPMBA instructor course